# BEYDND HAPPINESS

DESIGNING FOR WELLBEING

tte

### BEYOND HAPPINESS DESIGNING FOR WELLBEING



Office of Civic Wellbeing City Manager's Office, City of Santa Monica



Akshay Agrawal, User Experience Designer Designmatters Fellow

### यह विजय माँ और पापा के नाम

Dedicated to Mom and Dad

Without their sacrifices I would've never made it to ArtCenter and never have met Maggie and Danielle who encouraged me to meet Jennifer, Susannah & Garret from Designmatters and then go onto have this opportunity to serve the wonderful people at the City of Santa Monica.

### THE PLOT

### Introduction

Akshay Agrawal	2
Lisa Parson	4
Peter James	6
Office of Civic Wellbeing	8
The Wellbeing Index	10
Why Pico?	16

#### Pico Wellbeing Project

Meet the Team	20
Unprecedented collaboration	22
Project Snapshot	24
My Role	26
Community Engagement	28
The Public Launch Event	32
Language Equity and Justice	34
The Community Timeline	38
The IdeaSprint	42
	Meet the Team Unprecedented collaboration Project Snapshot My Role Community Engagement The Public Launch Event Language Equity and Justice The Community Timeline The IdeaSprint

### Analyzing the inputs

Input Analysis50	Input <i>i</i>	alysis		50
------------------	----------------	--------	--	----

### This also happened

Family Incarceration Protests The Bird and Lime scooter protests	
Extras	59
Outtakes	65

Credits	70



ACT ONE

# INTRODUCTION

The characters

Left: Santa Monica Mayor Ted Winterer facilitating the Community Timeline activity at the Pico Wellbeing Project launch Community Workshop. [June 30th, 2018, Virginia Avenue Park]

Hi There! My name is pronounced Aksh-hey! I'm the Design Fellow!

Ever since I ended up riding the Space mountain 14 times when I first visited Disneyland when I was 15 years old, I knew I wanted to be part of a team which crafted positive experiences for others; experiences which inspired positivity & happiness and made people smile.

The Designmatters Fellowship gave me the unique opportunity to work with the Pico Wellbeing Project team at The City of Santa Monica - a team dedicated to elevating the wellbeing of the 22,081 residents of the Santa Monica Pico neighborhood. Pico is one the most economically and ethnically diverse neighborhoods in Santa Monica and the team was determined to tackle a host of issues ranging from Community Trust, Mobility, Green Space, Affordability, Literacy, Cultural Preservation, Active Lifestyles - many of which were surfaced in the award winning Wellbeing Index.


This Fellowship served as practical field training for my education in User Experience Design (Fall 2019) from ArtCenter College of Design, Los Angeles.

My core interest lies in extensive and empathetic User Experience Research and solution creation. I'm particularly interested in leveraging deep insights from user interactions, interviews and tests to build and improve services, products and systems to help elevate everyday experiences for consumers and enterprises.

I am personally a strong proponent of for-profit social enterprises and envision leveraging my User Experience, technology and Business skills to realize a for-profit Social Enterprise of my own someday.

#### **Akshay Agrawal**

2018 Designmatters Design Fellow, Office of Civic Wellbeing, City of Santa Monica



Top: Me posing for a "Candid" by the Santa Monica Pier pretending to explain the vast intricacies of the world right after chowing down a McDonalds Happy meal. In My defense, the Toy was Jack Jack (the baby) from Incredibles 2.

"This is the value Akshay brought as a Designmatters fellow to our work in City Hall." - Lisa

The City of Santa Monica is known for being progressive and cutting edge. We like to try new things, we like to be out in front and strive to be the best.

The Office of Civic Wellbeing exemplifies this ethos - founded by Bloomberg Philanthropies after winning a national competition, The Wellbeing Index was the first in the country to move beyond traditional performance measurement and GDP to bring data on how Santa Monica's residents were really doing into the forefront of policy-making and resource allocation in City Hall.

So when we agreed to bring Akshay Agrawal into our office for a fellowship, we thought we'd be bringing someone in to simply help us visualize our existing work. Instead, we got a wake up call in the form of a design student. Akshay continually asked questions about not just how things should look, but why we were doing them at all. He came to our office with a desire to learn about the public context, and was an eager student of local government, embedding himself in our office, attending community meetings whether he spoke the language or not, and documenting our processes throughout in ways that helped us clarify our goals and course correct when we needed.

This is the value Akshay brought as a Designmatters fellow to our work in City Hall. He brought us a fresh perspective, grounded in learning, showed us how we could better serve the public when we communicated with them through thoughtful and elegant design.

#### Lisa Parson

Project Manager, Office of Civic Wellbeing, City of Santa Monica



Top: Lisa Parson outside City Hall

"While Akshay has left the program, the foundation that he helped create continues to support the PWP team and the community at large." - Peter

The City of Santa Monica strives to be a leader in progressive and highly inclusive public policy that addresses many of the Los Angeles region's contentious issues surrounding sustainability. affordability, equity and access. A history of successful planning and program implementation has earned the City a reputation for innovation and cutting-edge governance that places resident wellbeing at the forefront of decision-making, and which serves to support the creation of new practices and policies to improve quality of life for people of all backgrounds. and economic levels, including our most vulnerable populations. Thus, in 2014, through a Bloomberg Philanthropies grant, the City began to develop a new way to evaluate the efficacy of its polices through what would ultimately be called "The Wellbeing Index." Envisioned to track and measure social, economic, and environmental indicators that contribute to individual happiness and sense of community belonging, the Wellbeing Index provided a view into the lives of Santa Monicans, and quickly became a lens through which Planners and government officials could understand "How people are doing" in Santa Monica. Informed by data as much as by personal perceptions, the Wellbeing Index soon began to play a larger role in public policy making, leading to the creation of the Pico Wellbeing Project (PWP) - a multidisciplinary neighborhood planning initiative that was launched in 2018 to address issues of gentrification and displacement in one of the City's most ethnically diverse and low income neighborhoods.

Starting with a small corps of urban planners, analysts and human services administrators, the project team evolved to integrate a wide range of participants from many disciplines, including student interns like Akshay Agrawal, who brought a unique suite of skills to challenge the mindset of the larger group and to advance the project's objectives to "do different" than government had done in the past. Leveraging Akshay's past experience in design, program development and user interface, the PWP team tasked him to consider new approaches to community engagement - both in messaging and in practice - to help break down longstanding communication barriers and impediments to civic participation. Armed with only the criteria to "Keep It Simple, Stupid" (KISS), Akshay was deployed to develop a communications protocol to help the Pico community tell their story, and to empower them to co-create solutions with the City to tackle their neighborhood's most pressing issues. This real-life exercise challenged Akshay's academic intelligence, and tested the fanciful concepts he initially developed against the realities of working in a working-class bi-lingual environment in which the community's urgency to put food on the table and provide quality education for their children far exceeded their desire for glossy materials from City Hall. Through hard work and with the collaboration of the PWP team. Akshav help produce carefully edited materials and exercises that engaged the community in a meaningful way, and which yielded volumes of data for the team's planners to absorb and reprise into actionable outcomes for future implementation. While Akshav has left the program, the foundation that he helped create continues to support the PWP team and the community at large.

Social impact is at the center of the Wellbeing Index, and is a root cause for the creation of the Planning discipline. Borne from these humble beginnings, it is imperative that we continue to employ messagemakers and visual communicators to reach our target audiences, to overcome barriers of language and economics to level the playing field for everyone in our communities. Design-minded individuals like Akshay are instrumental to this cause to "do different" than what has been done in the past, and to invite participation from all corners of society so that government is truly ecumenical, inclusive and equitable. Going forward, the PWP will continue to foster the type of positive cross-pollination that occurred during Akshay's residency with us, and to nurture the creative spirit that he imbued to all members of our team.



Peter James

Principal Planner, Planning and Community Development, City of Santa Monica

Top: Peter James at the Pico Improvement Organization Public Meeting, June 6, Virginia Avenue Park

### OFFICE OF CIVIC WELLBEING

### The office with a 'Do-Different' Mandate'

The Office of Civic Wellbeing was established in 2017 under the City of Santa Monica City Manager's Office, with a mandate to "Do Different" to help elevate the Wellbeing of residents who live, play and work in Santa Monica.

The office was given a "Do Different" directive from City Council early on. Since then the Office has continuously striven to uphold that - through their unique initiatives, programming and conscious efforts to bring on unorthodox talent into their tea; including accepting a Design Fellow to their team. The office is a result oriented and consensus driven community participation advocate and conceptualizes and runs unique initiatives to solve for the concerns surfaced through the Wellbeing Index.

The Wellbeing Index is the fundamental and founding work-product of the office and serves as a guide and driving factor for the office in everything they do.



Right: Santa Monica City hall from Ken Genser square, named after the famous City Mayor Ken Genser who died in Office.

### THE WELLBEING INDEX

### The Office's Crown Jewel

The Wellbeing Index was a pioneering effort to understand the residents who live, play or work in Santa Monica beyond just GDP, income and numbers.

The aims of the project are multi-fold

- Develop a set of wellbeing indicators
- Use an expert panel and community enduser process to review dimensions
- Develop a data analytic framework for use and translation of wellbeing information
- Work with City government and nongovernment staff to interpret wellbeing information
- Share findings with other cities via
   Bloomberg Philanthropies partnership

The Wellbeing Index surfaced interesting trends and anomalies which helped the Office zero-in on Pico as a focus area for the next 2 years and resulted in the creation of the **Pico Wellbeing Project** 

The Pico Wellbeing Project is really the product of the analysis, understanding and assimilation of data from the Wellbeing Index.

#### CONCEPTUALIZATION PARTNERS FOR THE WELLBEING INDEX



Cabinet Office

203



Yale University



conomics as if people rd the planet mattered





### WORKING TOGETHER to DEFINE, MEASURE, and actively MPROVE Illelibeing


IN SANTA MONICA



### The Index at a Glance

The Index is broken up into 5 key dimensions. Each group has its sub-dimensions and each subdimensions has various measures and metrics which are pulled from a variety of sources.

Source: RAND Wellbeing Index v2.0 Summary Briefing Deck



**INTRODUCTION / THE WELLBEING INDEX** 

### WHY PICO?

### **Pico Challenges**

**Pico Strengths** 



Visit other neighborhoods more



Highest adult use of lifelong learning



Lowest rates of physical



Highest concern over rent and dissatisfaction with housing



Highest rate of economic worry





Lowest trust in neighbors and lowest sense of belonging



Highest use of Expo line, bike and walking for Daily commute



33% volunteer at least once a month

Source: Office of Civic Wellbeing Pico Wellbeing Project Introduction



ΑCT ΤWO

# PICO Wellbeing Project

Planning, Project launch, Public workshop, Event analysis.

Left: Participants during the Pico Wellbeing Project Launch and Public Workshop event. June 30th 2018, Virginia Avenue park

# MEET THE TEAM

Left to Right: Peter James (Principal Planner), Cecilia Tovar (Head Librarian), Jing Y (Planning Manager), Akshay Agrawal (Me), Cary Fukui (Associate Planner), Lisa Parson (Project Manager), Michael Loper (Admin Intern), Carla Fantozzi (Principal Community Services Program Supervisor), Amy Miller (Associate Planner), Julie Ru (Chief of Civic Wellbeing)

Quality Education

A SHAY

ed Acada Polis (editoriality of Reason your conference of the reason of the second of the second read acade acad is the second of second reason of the second of the secon

(20)

Michael

KI

### UNPRECEDENTED COLLABORATION

The Pico Wellbeing Project marked the beginning of an unprecedented collaboration within Santa Monica City Hall.

While the Project team was primarily comprised of the Office of Civic Wellbeing and the Planning and Community Development Office, the project would require the support and collaboration of more than a dozen other offices within City Hall. Addiitonally the project would require an enormous amount of support, consensus and collaboration from the various Community-led organizations outside City Hall

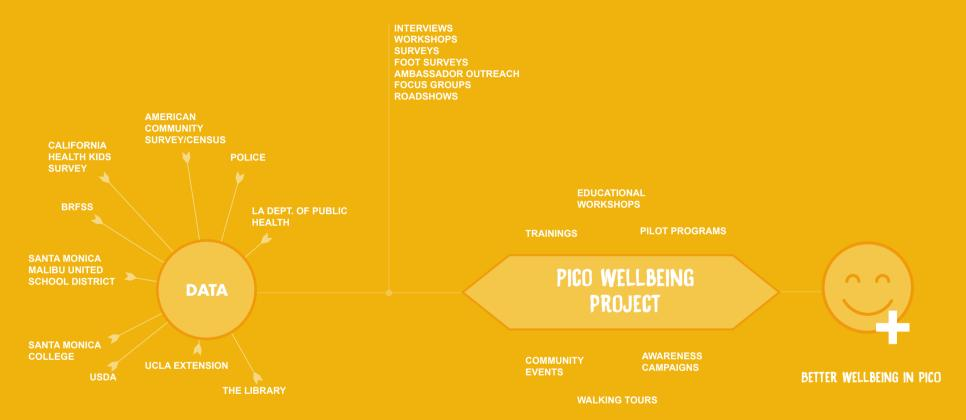
I am extremely privileged to have had the opportunity to have had worked directly with these great people over the course of the summer to contribute my bit to the Wellbeing of Pico residents.



Cecilia Tovar Principal Librarian



### PROJECT SNAPSHOT



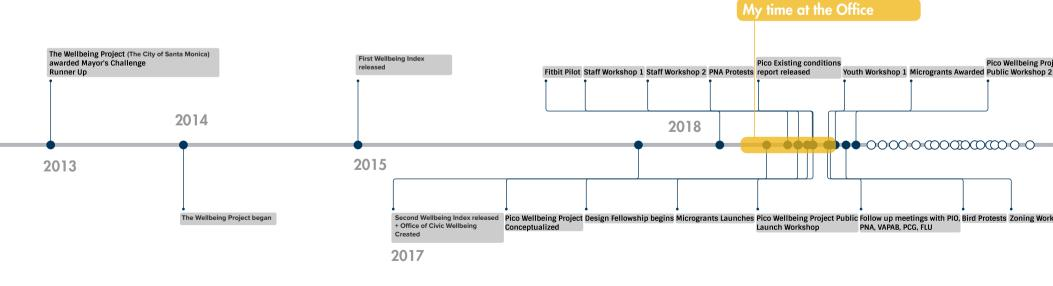
### MY ROLE

Feels good to be part of something big

While the Wellbeing Project won the award in 2013 and the office was created in 2017 the Pico Wellbeing Project kicked off only in 2018.

It was preceeded by other groundbreaking initiatives and the release of two Wellbeing Indexes and Findings publications. I joined the office from May to August for a project that is scheduled for at least 18 months. I am privileged to have been part of the initial stages of the Pico Wellbeing Project and am satisfied and proud of my contributions to the project in its initial and formative stage.

I am equally excited about its future potential and path.



### COMMUNITY ENGAGEMENT

#### PUBLIC COMMUNITY MEETINGS

I was thrown into the deep end of the project when I was invited to attend the 5 key community group public meetings:

Parent Connection Group (PCG), Pico Neighbourhood Association (PNA), Familias Latinas Unidas (FLU), Virginia Avenue Park Advisory Board (VAPAB) and the Pico Improvement Organization (PIO) These community organizations hold cultural and historical importance and are hubs for different groups of people to converge.

It was heartwarming to see citizens and residents voice their unfiltered, uncensored opinion to the team and how they hoped that this project would be different form the other city projects in terms of speed, inclusion, scope, deliverables, expectations and transparency

Someone could be from the Communications Department but should be ready to hear about the new Rent Control law and how its unfair of the city to implement that and be expected to give an educated response to the grievance.

When people see a City Employee, they see them as representatives of all aspects of the city.



Right: Ola, a member of the Parent Connection Group voices her concerns regarding the Pico Wellbeing Project

### Parent Connection Group

A parent-based community group focused on programming around children. The group works tirelessly to bring different cultures to the forefront.

### Pico Improvement Organization (PIO)

A business-district association comprised of all business owners along Pico Boulevard with an aim to improve economic and business conditions. Their projects involve facade improvements, street revamps, business-legislation advocacy, among others.

### Pico Neighborhood Association (PNA)

The organization is comprised of representatives from the Pico neighborhood area. PNA believes zoning is a solution to the issues surfaced in the Wellbeing Index.

#### Virginia Avenue Park Advisory Board (VAPAB)

VAPAB is an independent advisory body to the Parks and Recreation Commission and is concerned with programming, community development and advancement of the Virginia Avenue Park - a central cultural hub in the Pico Neighborhood.









### THE PUBLIC LAUNCH EVENT

June 30th, 2018, Virginia Avenue Park

The culmination of all the research, planning and brainstorming was the big launch event on June 30th. The event was the result of thousands of human-hours of planning.


The event was designed to cater to all ages, ethnicities, origins, political affiliations and even dietary and food packaging preferences.

The event was to communicate that the Pico Wellbeing Project was kicking off. The goal was to solicit the participants' opinions, reactions and most importantly, aspirations and ideas for the Pico Neighborhood area.

One of the most important aspects of the event was to show the participants the unique nature of the project and the innovative approach to the challenges that Pico faces. We needed to cater to all residents, political representatives and City Hall staff at the same time. We wanted to ensure equal value and engagement for everyone.

Another consideration which we had to account for was childcare and children's activities.

By the end we had conceptualized and planned an event which catered to all possible audiences likely to attend, had 'humanfactored' all activities, created opportunities for fully-engaged participants as well as fringe participants, had pre-empted any child-care problems and created a comfortable, safe and open forum for the City to have a two-way discussion with citizens about the changes that are to come and to hear what changes the people would like to see.



### LANGUAGE EQUITY AND JUSTICE

A positive and unusual yet intentional consideration that should be more universal

The ethnic composition of the Pico neighborhood posed a unique challenge for us; What language should the entire event be in? English or Spanish? The correct answer was both.

Although it was an unexpected and unbudgeted high-expenditure addition to the event, the decision to have the event livetranslated between both languages was a testament to our commitment to Diversity & Inclusion.

The presentation and workshop scripts were equal parts Spanish and English and established that we did not consider English to be the 'Primary language'. We considered both languages to be equal. The emphasis on language justice and equity was incorporated into the event very early on - right from when we started planning the event and I was making the marketing and communication material.

Everything was either made twice - once in English and Spanish - or had to have in-line translation. There were extensive discussions about the order of languages, the equality in visual weight of the information because the Spanish version might run longer, or how one language can't be lighter/darker than the other.

" I remember 11 of us discussing how to differentiate one language from the other while clearly communicating that there are two languages on the poster, for a good 30 minutes - that's 5 human hours! But soon I realized that to me, putting English first seemed natural, but wasn't the best idea. language justice and diversity & inclusion are things we don't think organically but they're very important to someone out there and it's our job to think about that person. "

#### - Akshay

Right, clockwise from top left: An AntenaLA translator live translates the English presentation to Spanish and vice versa as needed. An event attendee using the translation headset. Attendees receiving a translation headset.

PICO WELLBEING PROJECT / LANGUAGE EQUITY AND JUSTICE



PICO WELLBEING PROJECT / LANGUAGE EQUITY AND JUSTICE



para preservar y empoderar al vecindario.

**RSVP!** 

PICOWELLBEING.SMGOV.NET

© PICO WELLBEING PROJECT

Pico Learn about the City's commitment to supporting your quality of life

issues.

 Help brainstorm solutions that are longlasting, real and designed by you!

Únase a sus amigos, vecinos y empresas locales en el lanzamiento del Provecto Pico Wellbeing, un nuevo enfoque para mejorar el bienestar de la comunidad a través de la acción de los residentes. Aprenda sobre esta estrategia y ayúdenos identificar los problemas más urgentes del vecindario.

- Comparta su experiencia viviendo / trabajando en Pico
- Aprenda sobre el compromiso de la ciudad para apovar su calidad de vida • ¡Ayude a generar soluciones que sean
- duraderas, reales y diseñadas para usted!



Top: An in-line translated flier. Right Top: One poster for each of the two languages. Right Bottom: Even the follow up survey was created in both languages.



o We vey	ellbei	ng W	orks	hop F	ollov	v-Up	Encues				0.0	oota.	de Pi
	feedback reg	arding our J	une 30, 2018	workshop.			Después de	asistir el	taller, ¿q	ué tan b	ien entie	ende Ud	. el Proyec
	you unde		the Pico	Wellbeir	ng Projec	t after	de Bienesta	r de Pico	2	2	,	5	
the	worksh	op? 2	3		5			0	2	3	4	•	
	-	2	3	4	0		No bien	0	0	0	0	0	Muy bier
	0	0	0	0	0	Very Well	Explique su	respuest	a aquí:				
	in your re	sponse					Your answer						
	e you to	participa	ate in fut	ure Pico	Wellbei	ng Project	¿Qué tan di comunitario						
		participa 2	ate in fut 3	ture Pico 4	Wellbeir 5	ng Project		s del Pro	yecto de	Bienest		o en el	
	vents?			4		ng Project Very Likely	comunitario	s del Pro	yecto de	Bienest		o en el	futuro?

PICO WELLBEING PROJECT / LANGUAGE EQUITY AND JUSTICE

forward? JEB .

### THE COMMUNITY TIMELINE

### Straddling sensitive topics

Pico has been the location of many positive and negative events in history. One of the many goals of the Pico Wellbeing Project and the launch event was to not brush that past under the rug. The goal was to acknowledge the past and the cultural history of Pico and keep that in mind when designing for the neighborhood.

At the same time, we wanted to capture the people's aspirations and dreams for Pico's Future.

A timeline was the natural winner.

I mocked up some aesthetic, conceptual and framework concepts taking into account the sensitive nature of the subject, social media share-ability, preservation beyond event, exhibit-ability, re-usability and specific language. However during one of the event-site visits, we came across some graffiti boards at the Teen support center and they were the inevitable choice for the Community Timeline; The boards and graffiti had been created by Pico residents, as a representation of the culture and past of Pico.

The community timeline was an hour long activity facilitated by the Mayor and we were heart-warmed by the participants enthusiasm, honesty and sense of ownership of Pico. We were happy with the results!









Clockwise from Top Left: Participants put up the same comment in multiple places to express the importance of some issues to them. Top Right: Some comments on the Timeline. Bottom: The entire Community Timeline after the activity ended.

### THE IDEASPRINT

Creating a collaborative ideation framework for a crowd

The Wellbeing Index represented the collective voices of the residents of Santa Monica, which helped us surface some challenges and concerns for the Pico neighborhood.

We acknowledged and understood the power of the user interviews and user interactions to gain humane insights to solve these challenges but was also aware of the challenge involved in matching the scale of these user interviews to the previous data collection effort. We got creative and came up with collaborative group exercises to allow complete strangers to ideate with each other. Think of this as a pre-sorted or prompted Affinity diagram. We were prompting the participants with themes and topics from the Wellbeing Index, and asking them to do it in a group setting.

We had to ensure that the participants felt like they had a good grasp on the subject matter and that they could feel comfortable voicing their unfiltered opinions with complete strangers. The columns were sub-dimensions from the Wellbeing Index pertaining to the Pico neighborhood, and the prompts were the specific measure that reflected the observed concern area. We experimented with asking participants both the strategy/idea, and the possible obstacles to it.

The staff workshops conducted with City Hall staff resulted in more obstacles being generated than in the Community/Public workshop. I think this is simply because the Staff are perhaps more attuned to the process and possible obstacles.

The Youth workshop saw more strategies than obstacles as well.

### 🗠 OPORTUNIDAD ECONÓMICA / ECONOMIC OPPORTUNITY

### Ingresos, asequibilidad, seguridad financiera, negocios, empleos, oportunidades de crecimiento

Income, affordability, financial security, businesses, jobs, growth opportunities


económica Economic Worry ¿Qué se puede hacer para mejorar las oportunidades económicas y reducir el estrés económico en la vecindad de Pico? .What can be done to improve economic opportunity and reduce economic stress in the Pico Neighborhood?	Comparison of the end of the	Find Boulevard         Pico Boulevard         Pico Boulevard         Pico Boulevard         State de vivienda en los parques locales de serate gias pueden abordar la fatta de vivienda?	<section-header><section-header><section-header><text><text><text></text></text></text></section-header></section-header></section-header>	Desarrollo de la fuerza de trabajo Workforce development Workforce development States econômicas? Many workforce and professional training services are locatel n Pico, Incidug at SMC. How can the City better connect residents to these economic opportunities?	<ul> <li>chocess about Pico or the City?</li> <li>concerns about Pico or the City?</li> <li>concerns about Pico or the City?</li> <li>concerns about Pico or the City?</li> <li>Things You'd like to See?</li> <li>Other ideas?</li> </ul>
Strategies Obstacles	Strategies Obstacles	Strategies Obstacles	Strategies Obstacles	Strategies Obstacles	



The Mayor of Santa Monica, Ted Winterer, facilitating and leading the discussion after the shared activity of creating the Community Timeline. Notice the translation headset he's wearing?



Jing (City Planning) fields comments from attendees about the ideas put up on the idea boards during the launch event. The newly appointed Police Chief looks on.



#### ACT THREE

# ANALYZING THE INPUTS

Left: One of the 5 IdeaSprint boards from the community launch event. We did a total of 3 events where this activity was used.

ANALYZING THE INPUTS / THE IDEASPRINT

### INPUT ANALYSIS

Finding trends, insights and anomalies

I had initially thought that the handwriting legibility would be the hardest part of the input analysis but I was proven wrong.

The task of analyzing the community inputs, comments, ideas and obstacles was delegated to a group of three, including myself.

Very soon, differences in mental models, perceptions, expectations and interpretations surfaced and we realized that we will have to take a more scientific and design thinking approach to everything. My time with the office had ended before we could complete the analysis - I am very curious to see the end-result of the analysis and am excited for it.

Working on this analysis taught me a great deal about categorization, abstraction, interpretation, homogeneous versus heterogeneous labeling and most importantly the significance of the singular ideas versus the power of quantity of similar ideas.

Location	Total Pieces of Inputs	Audience	Sum of Total Input	ts	Topic	Sum of Total Inputs
Biking & Walking	64	Youth		47	Community Character	311
Transit	34	Businesses		36	Economic Consideration	174
Lighting	15	People of Color		33	Literacy	161
Community Gardens	15	Parents		32	Mobility	143
Side/Crosswalk/Street	14	Homeless		25	Housing	126
houses	12	Children		22	Health	125
Rideshare/E-scooters	12	Landlords		18	Public Space	96
Parking	12	Adults		17	Governance	81
Streets	12	Community Groups		14	Environment and Planet	70
Speeding	10	Neighbors		13	?	53
Jobs	10	Disabled/Elderly		6	Crime	31
Crosswalk	8	Tenants		5	Grand Total	1371
Sidewalk	7	Grand Total		268		
Incubation/Business Support	5					
Food	2		( <b>-</b>			
Block Party			um of Total Inputs			
Fairs	(Ďla		1195			
Financial incentive	Libr		47			
Grand Total	239 239		46			
		ta Monica College	45			
		Blvd	27			
	Sam		4			
	Ishil		3			
		Yards	2			
		dara Park	2			
	Gra	nd Total	1371			

### 1,400

Post-its

**Dimensions** 

6

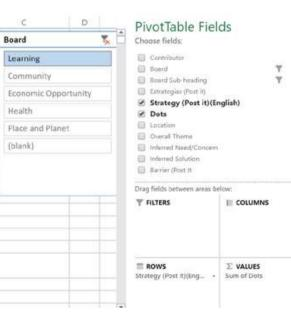
**180,000** sq. inch of paper



**36** Sub-dimensions

3 Events

Audience-groups



### MY TIME IN NUMBERS

14 Weeks

620

**98** days

104 coffees

1998

320

gigabytes of work

files

25


980,000 784

walking steps

working hours

floors climbed

collaborators



#### ACT THREE

# THIS ALSO HAPPENED

Left: One of the two protests I witnessed during my time at City Hall.

THIS ALSO HAPPENED / INPUT ANALYSIS





This picture was clicked by Rick Cole from atop City Hall. I asked him, "How does such a display of public opinion change public policy?" Rick indicated that the committee's decision would be final and the people have a right to voice their opinion A week later, Bird was given a license despite being the one of the least favored operators according to the Shared Mobility Committee.

Top: Residents protest the border family incarceration to get Santa Monica City to intervene.

Electric scooter companies Bird and Lime outside City Hall protesting their disqualification to operate in Santa Monica in favor of Lyft and other operators.



ACT FOUR

## EXTRAS

Other things I did during my time

A sizable portion of my responsibilities were to handle the office's visual communication needs for the Microgrants Program and the Pico Wellbeing Project. I had to match the style of the previous designer, contextualize it, update it and modernize it.

EXTRAS / GRAPHIC COLLATERAL



Cityof Wellbeing

verindario / Preserve and empower your neighborhood

@SantaMonicaWellbeing

WICKOGRANTS How would you use \$500 to improve your community? / .Como usaria ustee \$500 para megorar su comunidad ?

wellbeing.smgov.net

ENUE)

ico

ife

by you!

i prequeer 🛞

# **APPLY NOW!** iAPRENDE Y SOLICITA! wellbeing.smgov.net 0 7 PROJECT AREA

### PROCESS AND TIMELINE

During the summer, the project team will be holding a series of community events to raise awareness of the project or community events to rate events as on the project and invite involvement from the neighborhood. In Fall, we expect to be working actively side by side with residents on a variety of areas such as zoning, community health, economic opportunity, and resident empowerment, to name a few. The entire project is scheduled to last about 18 months, and will evente project is solitouried to test about to invititity and with eventually produce a range of community-tested strategies eventually produce a range of continuinty research course that can be used to maintain and support neighborhood leadership and advocacy.

#### NEXT STEPS

the neighborhood in recent years. However, it has been a

long time since the Pico neighborhood has been the focus

of a more large-scale public process. The PWP is a priority

action-oriented effort. Using the City's Wellbeing Index to measure how residents are doing, the PWP will bring

for City Council, which has called for a broad, inclusive, and

to measure now resource or some the resource of the source of the source

You can make a difference! The City is committed to

future of the Pico neighborhood.

BENEFITS

RAND

DEADLINE / FECHA



# REFLECT. ACT!

PICO WELLBEING PROJECT

We want to hear your ideas!

Join us at the Community Workshop Unete a Nosotros en el taller de la comunidad

**PICO** is unique and so are its residents. This project needs your input and participation to preserve and empower your neighborhood.

Please join your friends, neighbors and local businesses in launching the Pico Wellbeing Project, a new approach to improving community wellbeing through action.

Find out about the unique strategy and help identify your neighborhoods' most pressing issues.

**RSVP!** PICOWELLBEING.SMGOV.NET TRANSPORTATION DISABILITY ACCOMMODATIONS Bike, Walk, Carpool (310) 458-8341



SATURDAY, 10AM - 1:30PM

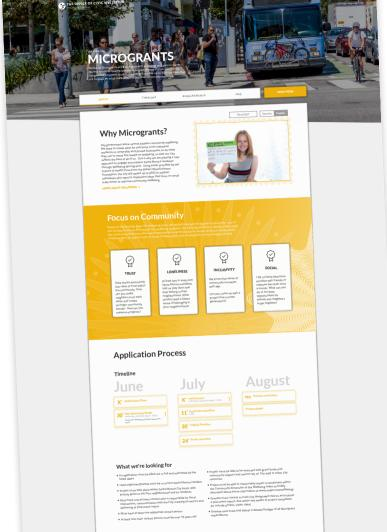
SHARE YOUR IDEAS





	conserve complexients The the second secon
	State Official popola State State
	A A A A A A A A A A A A A A A A A A A
48.2	
- dem	
H	ow would you use 00 to improve your
3	Apply Now
	initiality is a second s
No.	
	FAQ
	Type to search
	+
	What is a Microgrant?
	Who is eligible for the microgrants? +
	Tam a student with a great idea. Can Lapply for a microgrant? +
	How many microgrants will be given out? +
	How will you pick who gets awarded a microgrant?
	How do I know if my idea is appropriate for a microgrant?
	You can some to a Q & A or halp lession and discus it with one of our team members. You can also reach our to With-Krogranis/Burgov.ett to answer any questions.
	+ How can Lapply?
	How Call apply if I do not have access to a computer?
	How can Lapply in construction How can Lapply if English is not my first Language? +
	How Call sport a Expansion of the second sec
	How will introduce in an experimental terrate and the second seco
2522	How will recore the money?
90 CAB	Where are the initial grant and the
M.B.	
Station .	
WAR IN THE	All CALIFORNIA STATES AND
1 MAR	
-14	
)	
5.00	Real Providence of the second s
	The second se
	A REAL PROPERTY AND A REAL
	How would you use
	How would you use
	How would you use APRYNOW \$500 to improve your
	How would you use





#### Guidelines

 Non-profits, kuplensase and other existing are to (individuals only)
 All fixedy must be used for the community projeulated for expensional and all underlaining any specific bautenes interest.
 No more than one initial grant (up to \$500) will Events which tempers destinates
 events
 eve

00) will be awarded to be pooled) regulations ()( for any reason, you receive over \$400 to websin one calender year, you are responsible for com W0 to report funding)

Review
Application Screening
Applications will be reviewed to deterrine
whether they meak the guidelines. The
proporals that immet all the guidelines will
proceed to the second phase of the reviewe
interviewe

 Application, Nuturitation
 Application, Nuturitation
 Application, Nuturitation

 determine
 Application, Nuturitation
 Application, Nuturitation, Nuturitation,

Evaluation Criteria			continued Impact	Areas of need (20%) -
	Impact (20%)	Diversity and mountain	(20%) - How will the	Does this project address an area of reed as indicated by findings from the Wellbeing Index? We are targeting projects in the Pico relighborhood for ou? final round of

### The Microgrants Launch Web page

The office was also concurrently working on a Microgrants program that awarded \$500 to compelling, enticing and qualified ideas from Santa Monica residents.

This webpage replaced the previous page which was just an email sign up form.

We had to account for web-accessibility standards, legibility, legacy devices (there were quite a few in our demographic) among other things.

The page was designed in house by myself and then handed-off to a development firm. The page underwent some aesthetic dilution during development.

The page was later updated with the details of the eight Microgrant winners!

EXTRAS / MICROGRANTS WEBSITE

OUTTAKES / MICROGRANTS WEBSITE

**OUTTAKES** 





Behind the Scenes and the lighter moments

DISCLAIMER: The Artifacts happened, the quotations may or may not have happened.



Ladies and gentlemen, I present to you, my supervisor!



you, "Do you even lift Akshay?"



\*Puts googly eyes on the pen stand\* "Guys, meet Monica" Everyone: "You're fired."



The City Manager's Office Interns after the biweekly CMO Lunch meeting.



City Hall interns after the farewell lunch at the Santa Monica Institute.

# Local Culture calidad Commitaria Community Education College Quality Education Maheel AKSHAY UNTIL NEXT TIME

## CREDITS



In January 2017, the Office of Civic Wellbeing was created by the City Manager to refine the measurement of community wellbeing, cultivate partnerships and action within our community, create models of civic engagement, share tools and become part of the growing network of local government innovators across the country and the world.

#### <u>www.smgov.net</u> www.wellbeing.smgov.net

#### CITY MANAGERS OFFICE

Rick Cole City Manager Katie Lichtig Assistant City Manager Anuj Gupta

Deputy City Manager

Naomi Urabe

Michael Loper

Amy Miller

Associate Planner

Administrative Intern

Admin Staff Assistant

#### OFFICE OF CIVIC WELLBEING

Julie Rusk Chief of Civic Wellbeing

Becky Edwards Consultant

Catalina Langen Community Engagement Coordinator

Lisa Parson

Project Manager

Peter James

Principal Planner

PLANNING AND COMMUNITY DEVELOPMENT

Jing Yeo Planning Manager

Cary Fukui Associate Planner

#### SANTA MONICA POLICE DEPARTMENT

Ana Jara Youth and Family Services Support Coordinator

SANTA MONICA PUBLIC LIBRARY

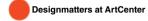
Cecilia Tovar Principal Librarian

COMMUNITY AND CULTURAL SERVICES

Carla Fantozzi Principal Community Services Program Supervisor

Creation of The Wellbeing Index was made possible with Grant funding from





Designmatters enables undergraduate students to master a toolkit of design skills and strategies to navigate the complex dynamics of working with communities and designing for social impact.

The Designmatters Fellowship Program embeds top ArtCenter students in host organizations for one full 14-week academic term to work on high-level projects and explore the mission, model and meaning of the host organization's work.

www.designmattersatartcenter.org www.artcenter.edu/interaction

DESIGNMATTERS

Jennifer May Executive Director Susannah Ramshaw

INTERACTION DESIGN

Maggie Hendrie Department Chair Danielle Ferrer Dept. Coordinator

**Garet Scullin** 

Senior Coordinator

#### Mollie Ruskin



Mollie served as a mentor to me during my time at City Hall and helped me navigate the complexities of the unique work environment, advocating for the user and for the role and capabilities of a designer.

Mollie Ruskin is an independent designer with roots in activism and social justice movements. She is a designer of many stripes—her design work ranges from deep qualitative user research to creative direction and visual design to UX, product and service design.

In 2017, Mollie led an effort to map the human and technological systems involved in Congressional constituent correspondence for the Open Gov Foundation. She works with organizations such as Color of Change, Democracy Works and The Leadership Conference on Civil and Human Rights.

A founding member of the United States Digital Service in the Obama White House, Mollie has a rich background in civic tech and design, with the aim of improving government's ability to deliver human-centered services for the American people. She previously served as a Presidential Innovation Fellow at the Department of Veteran's Affairs. In these roles, she led a myriad human-centered design endeavors — including an effort to understand Veterans' experiences with the VA, an effort to redesign how low-income Americans apply and enroll in public assistance programs, and the development of a first-ever U.S. Web Design System.

Mollie serves on the board of the Alliance for Youth Action, a national network of organizations building political power of young people in the U.S and is a cofounder of Design Gigs for Good, a job board for designers looking to put their skills to work for world betterment.

https://ru-design.org/

This book was designed by Akshay Agrawal using the fonts DK Black Bamboo, Proxima Nova and Futura

Photography by Akshay Agrawal

© 2018 For more information, visit: www.designmattersatartcenter.org www.thisisakshay.com